# Two-Particle Schrödinger Equation Animations of Wavepacket–Wavepacket Scattering (third revision)

Jon J.V. Maestri, Rubin H. Landau<sup>†</sup> Oregon State University Department of Physics Corvallis, OR 97331 Manuel J. Páez Department of Physics University of Antioquia Medellin, Colombia

April 1, 2008

#### Abstract

A simple and explicit technique for the numerical solution of the two-particle, timedependent Schrödinger equation is assembled and tested. The technique can handle interparticle potentials that are arbitrary functions of the coordinates of each particle, arbitrary initial and boundary conditions, and multi-dimensional equations. Plots and animations are given here and on the World Wide Web of the scattering of two wavepackets in one dimension.

# 1 Introduction

Rather than showing the time dependence of two particles interacting with each other, quantum mechanics textbooks often present a time-independent view of a single particle interacting with an external potential. In part, this makes the physics clearer, and in part, this reflects the difficulty of solving the time-independent two-particle Schrödinger equation for the motion of wavepackets. In the classic quantum mechanics text by Schiff [1], examples of realistic quantum scattering, such as that in Fig. 1, are produced by computer simulations of wave packets colliding with square potential barriers and wells. Generations of students have carried memories of these images (or of the film loops containing these frames [2]) as to what realistic quantum scattering looks like.

While Fig. 1 is a good visualization of a quantum scattering processes, we wish to extend simulations of realistic quantum interactions to include particle–particle scattering when both particles are represented by wavepackets. Although more complicated, this, presumably, is closer to nature and may illustrate some physics not usually found in quantum mechanics textbooks. In addition, our extension goes beyond the treatment found in most computational physics texts which concentrate on *one-particle* wavepackets [3, 4, 5], or highly restricted forms of *two-particle* wavepackets [6].

<sup>\*</sup>Present address: CH2M Hill, P.O.Box 428, Corvallis, OR 97330

<sup>&</sup>lt;sup>†</sup>rubin@physics.orst.edu, http://www.physics.orst.edu/~rubin

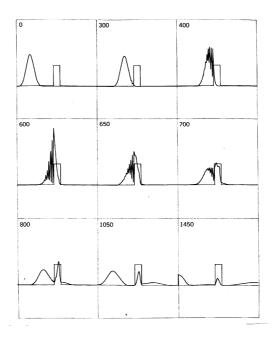


Figure 1: A time sequence of a Gaussian wavepacket scattering from a square barrier as taken from the textbook by Schiff. The mean energy equals the barrier height.

The simulations of the time-dependent Schrödinger equation shown by Schiff were based on the 1967 finite-difference algorithms developed by Goldberg *et al.* [2]. Those simulations, while revealing, had problems with stability and probability conservation. A decade later, Cakmak and Askar [7] solved the stability problem by using a better approximation for the time derivative. After yet another decade, Visscher [8] solved the probability conservation problem by solving for the real and imaginary parts of the wave function at slightly different ("staggered") times.

In this paper we combine the advances of the last 20 years and extend them to the numerical solution of the *two particle*—in contrast to the *one particle*—time-dependent Schrödinger equation. Other than being independent of spin, no assumptions are made regarding the functional form of the interaction or initial conditions, and, in particular, there is no requirement of separation into relative and center-of-mass variables[6]. The method is simple, explicit, robust, easy to modify, memory preserving, and may have research applications. However, high precision does require small time and space steps, and, consequently, long running times. A similar approach for the time-dependent one-particle Schrödinger equation in a two-dimensional space has also been studied [5].

### 2 Two-Particle Schrödinger Equation

We solve the two-particle time-dependent Schrödinger equation

$$i\frac{\partial}{\partial t}\psi(x_1, x_2, t) = H\psi(x_1, x_2, t), \qquad (1)$$

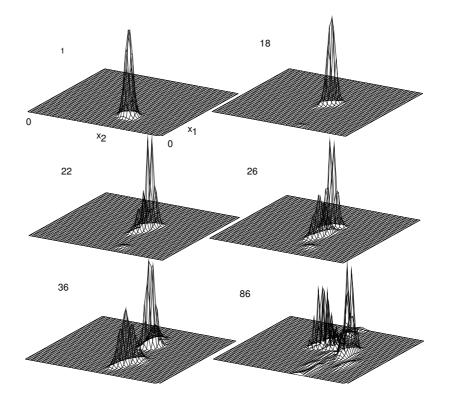


Figure 2: Six frames from an animation of the two-particle density  $\rho(x_1, x_2, t)$  as a function of the position of particle 1 with mass m and of the position of particle 2 with mass 10m. This same collision is described in Fig. 3 by showing separate plots of the more common single-particle densities  $\rho(x_1, t)$  and  $\rho(x_2, t)$ . In both figures there is a repulsive interaction between the particles and the mean kinetic energy equals twice the barrier height. The numbers in the left hand corners are the times in units of  $100\Delta t$ . Note that each plot ends at the walls of the containing box, and that particle 1 "bounces off" a wall between times 36 and 86 (more evident in Fig. 3).

$$H = -\frac{1}{2m_1}\frac{\partial^2}{\partial x_1^2} - \frac{1}{2m_2}\frac{\partial^2}{\partial x_2^2} + V(x_1, x_2).$$
(2)

where, for simplicity, we assume a one-dimensional space and set  $\hbar = 1$ . Here H is the Hamiltonian operator and  $m_i$  and  $x_i$  are the mass and position of particle i = 1, 2. Knowledge of the two-particle wave function  $\psi(x_1, x_2, t)$  permits the calculation of the probability density for particle 1 being at  $x_1$  and particle 2 being at  $x_2$  at time t:

$$\rho(x_1, x_2, t) = |\psi(x_1, x_2, t)|^2.$$
(3)

The fact that particles 1 and 2 must be located someplace in space leads to the normalization constraint on the wave function:

$$\int_{-\infty}^{+\infty} \int_{-\infty}^{+\infty} dx_1 \, dx_2 \, |\psi(x_1, x_2, t)|^2 = 1.$$
(4)

The description of a single particle within a multi-particle system by a single-particle wave function is an approximation unless the system is uncorrelated (in which case the total wave function can be written in product form). However, it is possible to deduce meaningful one-particle densities from the two-particle density by integrating over the other particle:

$$\rho_1(x_i, t) = \int_{-\infty}^{+\infty} dx_j \,\rho(x_1, x_2, t), \quad (i \neq j = 1, 2).$$
(5)

Here we use a subscript on the single-particle density  $\rho_i$  to distinguish it from the twoparticle density  $\rho$ . Of course, the true solution is  $\psi(x_1, x_2, t)$ , but we find it hard to see the physics in a three-variable complex function, and so, often, view  $\rho_1(x_1, t)$  and  $\rho_2(x_2, t)$  as two separate wavepackets colliding.

If particles 1 and 2 are identical, then their total wave function should be symmetric or antisymmetric under interchange of the particles. We impose this condition on our numerical solution  $\psi(x_1, x_2)$ , by forming the combinations

$$\psi'(x_1, x_2) = \frac{1}{\sqrt{2}} [\psi(x_1, x_2) \pm \psi(x_2, x_1)] \Rightarrow$$
 (6)

$$2\rho(x_1, x_2) = |\psi(x_1, x_2)|^2 + |\psi(x_2, x_1)|^2 \pm 2\operatorname{Re}\left[\psi^*(x_1, x_2)\psi(x_2, x_1)\right].$$
(7)

The cross term in (7) places an additional correlation into the wavepackets.

# 3 Numerical Method

We solve the two-particle Schrödinger equation (1) via a finite difference method that converts the partial differential equation into a set of simultaneous, algebraic equations. First, we evaluate the dependent variable  $\psi$  on a grid of discrete values for the independent variables [2]:

$$\psi(x_1, x_2, t) = \psi(x_1 = l\Delta x_1, x_2 = m\Delta x_2, t = n\Delta t) \equiv \psi_{l,m}^n,$$
(8)

where l, m, and n are integers. The space part of the algorithm is based on Taylor expansions of  $\psi(x_1, x_2, t)$  in *both* the  $x_1$  and  $x_2$  variables up to  $\mathcal{O}(\Delta x^4)$ ; for example,

$$\frac{\partial^2 \psi}{\partial x_1^2} \simeq \frac{\psi(x_1 + \Delta x_1, x_2) - 2\psi(x_1, x_2) + \psi(x_1 - \Delta x_1, x_2)}{\Delta x_1^2} + \mathcal{O}(\Delta x_1^2). \tag{9}$$

In discrete notation, the RHS of the Schrödinger equation (1) now becomes:

$$H\psi = -\frac{\psi_{l+1,m} - 2\psi_{l,m} + \psi_{l-1,m}}{2m_1\Delta x_1^2} - \frac{\psi_{l,m+1} - 2\psi_{l,m} + \psi_{l,m-1}}{2m_2\Delta x_2^2} + V_{lm}\psi_{l,m}.$$
 (10)

Next, we express the time derivative in (1) in terms of finite time differences by taking the formal solution to the time-dependent Schrödinger equation and making a forward-difference approximation for time evolution operator:

$$\psi_{l,m}^{n+1} = e^{-i\Delta tH}\psi_{l,m}^n \simeq (1-i\Delta tH)\psi_{l,m}^n.$$
(11)

Although simple, this approximation scheme is unstable since the term multiplying  $\psi$  has eigenvalue  $(1 - iE\Delta t)$  and modulus  $\sqrt{1 + E^2\Delta t^2}$ , and this means the modulus of the wave

function increases with each time step [3]. The improvement introduced by Askar and Cakmak [7] is a central difference algorithm also based on the formal solution (11):

$$\psi_{l,m}^{n+1} - \psi_{l,m}^{n-1} = \left(e^{-i\Delta tH} - e^{i\Delta tH}\right)\psi_{l,m}^n \simeq -2i\Delta tH\psi_{l,m}^n,\tag{12}$$

$$\Rightarrow \quad \psi_{l,m}^{n+1} \simeq \quad \psi_{l,m}^{n-1} - 2i \left[ \left\{ (\frac{1}{m_1} + \frac{1}{m_2}) 4\lambda + \Delta x V_{l,m} \right\} \psi_{l,m}^n \right]$$
(13)

$$-\lambda \left\{ \frac{1}{m_1} (\psi_{l+l,m}^n + \psi_{l-1,m}^n) + \frac{1}{m_2} (\psi_{l,m+1}^n + \psi_{l,m-1}^n) \right\} \right],$$

where we have assumed  $\Delta x_1 = \Delta x_2$  and formed the ratio  $\lambda = \Delta t / \Delta x^2$ .

Equation (13) is an *explicit* solution in which the wave function at only two past time values must be stored simultaneously in memory to determine all future times by continued iteration. In contrast, an *implicit* solution determines the wave function for all future times in just one step, yet this one step requires the solution of simultaneous algebraic equations involving all space and time values. Accordingly, an implicit solution requires the inversion of exceedingly large matrices.

While the explicit method (13) produces a solution which is stable and second-order accurate in time, in practice, it does not conserve probability well. Visscher[8] has deduced an improvement which takes advantage of the extra degree of freedom provided by the complexity of the wave function to preserve probability better. If we separate the wave function into real and imaginary parts,

$$\psi_{l,m}^{n+1} = u_{l,m}^{n+1} + i \, v_{l,m}^{n+1},\tag{14}$$

the algorithm (13) separates into the pair of coupled equations:

$$u_{l,m}^{n+1} = u_{l,m}^{n-1} + 2 \left[ \left\{ \left( \frac{1}{m_1} + \frac{1}{m_2} \right) 4\lambda + \Delta t V_{l,m} \right\} v_{l,m}^n \right.$$
(15)  
$$-\lambda \left\{ \frac{1}{m_1} \left( v_{l+1,m}^n + v_{l-1,m}^n \right) + \frac{1}{m_2} \left( v_{l,m+1}^n + v_{l,m-1}^n \right) \right\} \right],$$
  
$$v_{l,m}^{n+1} = v_{l,m}^{n-1} - 2 \left[ \left\{ \left( \frac{1}{m_1} + \frac{1}{m_2} \right) 4\lambda + \Delta t V_{l,m} \right\} u_{l,m}^n \right.$$
(16)  
$$-\lambda \left\{ \frac{1}{m_1} \left( u_{l+1,m}^n + u_{l-1,m}^n \right) \frac{1}{m_2} \left( u_{l,m+1}^n + u_{l,m-1}^n \right) \right\} \right].$$

Visscher's advance evaluates the real and imaginary parts of the wave function at slightly different (staggered) times,

$$[u_{l,m}^{n}, v_{l,m}^{n}] = [\operatorname{Re}\psi(x, t), \operatorname{Im}\psi(x, t + \frac{1}{2}\Delta t)],$$
(17)

and uses a definition for probability density that differs for integer and half-integer time steps,

$$\rho(x,t) = |\operatorname{Re}\psi(x,t)|^{2} + \operatorname{Im}\psi(x,t + \frac{\Delta t}{2})\operatorname{Im}\psi(x,t - \frac{\Delta t}{2}), \qquad (18)$$

$$\rho(x,t+\frac{\Delta t}{2}) = \operatorname{Re}\psi(x,t+\Delta t)\operatorname{Re}\psi(x,t) + \left|\operatorname{Im}\psi(x,t+\frac{\Delta t}{2})\right|^2.$$
(19)

These definitions reduce to the standard one for infinitesimal  $\Delta t$ , and provide an algebraic cancellation of errors so that probability is conserved.

Parameter	Value
$\Delta x$	0.001
$\Delta t$	$2.5 \times 10^{-7}$
$k_1$	+157
$k_2$	-157
$\sigma$	0.05
$x_1^0$	$467 \ (0.33 \times 1401 \text{ steps})$
$x_{2}^{0}$	934 $(0.667 \times 1401 \text{ steps})$
$N_1 = N_2$	1399
L	$1.401 \ (1401 \text{ space steps})$
T	0.005 (20,000  time steps)
$V_0$	-100,000
α	0.062

Table 1: Table 1, Parameters for the antisymmetrized, m–m collision with an attractive square well potential.

# 4 Simulations

We assume that the particle–particle potential is central and depends only on the relative distance between particles 1 and 2 (the method can handle any  $x_1$  and  $x_2$  functional dependences). We have investigated a "soft" potential with a Gaussian dependence, and a "hard" one with a square-well dependence, both with range  $\alpha$  and depth  $V_0$ :

$$V(x_1, x_2) = \begin{cases} V_0 \exp[-\frac{|x_1 - x_2|^2}{2\alpha^2}] & \text{(Gaussian)} \\ V_0 \ \theta(\alpha - |x_1 - x_2|) & \text{(Square)} \end{cases} .$$
(20)

#### 4.1 Initial and Boundary Conditions

We model a scattering experiment in which particle 1, initially at  $x_1^0$  with momentum  $k_1$ , collides with particle 2, initially far away at  $x_2^0$  with momentum  $k_2$ , by assuming a product of independent wavepackets for particles 1 and 2:

$$\psi(x_1, x_2, t=0) = e^{ik_1x_1} \exp\left[-\frac{(x_1 - x_1^0)^2}{4\sigma^2}\right] \times e^{ik_2x_2} \exp\left[-\frac{(x_2 - x_2^0)^2}{4\sigma^2}\right].$$
 (21)

Because of these Gaussian factors,  $\psi$  is not an eigenstate of the particle *i* momentum operators  $-i\partial/\partial x_i$ , but instead contains a spread of momenta about the mean, initial momenta  $k_1$  and  $k_2$ . If the wavepacket is made very broad ( $\sigma \to \infty$ ), we would obtain momentum eigenstates. Note, that while the Schrödinger equation may separate into one equation in the relative coordinate x and another in the center-of-mass coordinate X, the initial condition (21), or more general ones, cannot be written as a product of separate functions of x and X. Accordingly, a solution of the partial differential equation in two variables is required [6].

We start the staggered-time algorithm with the real part the wave function (21) at t = 0and the imaginary part at  $t = \Delta t/2$ . The initial imaginary part follows by assuming that

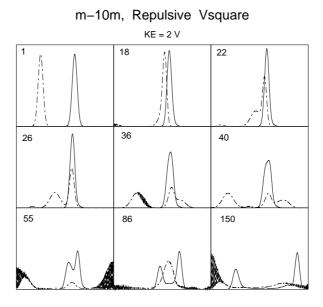


Figure 3: A time sequence of two Gaussian single-particle wavepackets scattering from each other under the influence of a square barrier. The mean kinetic energy equals twice the barrier height. The dashed curve describes particle 1 of mass m and the solid curve particle 2 of mass 10m. The number in the upper left-hand corner of each frame is the time in units of  $100\Delta t$ , and the edges of the frames correspond to the walls of the box. Note, at time 55 the wavepacket for mass m is seen to be interacting with the wall, as indicated by the interference ripples between incident and reflected waves, and at time 150 the wavepacket for mass 10m is interacting with the wall (by this time mass m has already had multiple wall interactions).

 $\Delta t/2$  is small enough, and  $\sigma$  large enough, for the initial time dependence of the wavepacket to be that of the plane wave parts:

$$\operatorname{Im} \psi(x_1, x_2, t = \frac{\Delta t}{2}) \simeq \sin \left[ k_1 x_1 + k_2 x_2 - \left( \frac{k_1^2}{2m_1} + \frac{k_2^2}{2m_2} \right) \frac{\Delta t}{2} \right] \\ \times \exp \left[ \frac{(x_1 - x_1^0)^2 + (x_2 - x_2^0)^2}{2\sigma^2} \right].$$
(22)

In a scattering experiment, the projectile enters from infinity and the scattered particles are observed at infinity. We model that by solving our partial differential equation within a box of side L (ideally) much larger than both the range of the potential and the width of the initial wavepacket. This leads to the boundary conditions

$$\psi(0, x_2, t) = \psi(x_1, 0, t) = \psi(L, x_2, t) = \psi(x_1, L, t) = 0.$$
(23)

The largeness of the box minimizes the effects of the boundary conditions during the collision of the wavepackets, although at large times there will be interesting, yet artificial, collisions with the box.

Some typical parameters used in our tests are given in Table 1 (the code with sample files are available on the on Web [9]). Our space step size  $\Delta x = 0.001$  is 1/1400th of the size of the box L, and 1/70th of the size ( $\sqrt{2\sigma} \simeq 0.07$ ) of the wavepacket. Our time step  $\Delta t = 2.5 \times 10^{-7}$  is 1/20000th of the total time T, and 1/2000th of a typical time for the wavepacket  $[2\pi/(k_1^2/2m_1) \simeq 5 \times 10^{-4}]$ . In all cases, the potential and wavepacket parameters are chosen to be similar to those used in the one-particle studies by Goldberg *et al.*. The time and space step sizes were determined by trial and error until values were found which provided stability and precision (too large a  $\Delta x$  leads to spurious ripples during interactions). In general, stability is obtained by making  $\Delta t$  small enough [8], with simultaneous changes in  $\Delta t$  and  $\Delta x$  made to keep  $\lambda = \Delta t/\Delta x^2$  constant. Total probability, as determined by a double Simpson's-rule integration of (4), is typically conserved to 13 decimal places, impressively close to machine precision. In contrast, the mean energy, for which we do not use a definition optimized to staggered times, is conserved only to 3 places.

#### 4.2 Barrier-Like Collisions

We solve our problem in the center-of-momentum system by taking  $k_2 = -k_1$  (particle 1 moving to larger x values and particle 2 to smaller x). Our first simulations and Web animations [9, 10] emulate the one-particle collisions with barriers and wells studied by Goldberg *et al.* and presented by Schiff. We make particle 2 ten times heavier than particle 1, so that particle 2's initial wavepacket moves at 1/10th the speed of particle 1's, and so looks like a barrier. Although we shall describe several scattering events, the animations available on the Web speak for themselves, and we recommend their viewing.

In Fig. 2 we show six frames from an animation of the two-particle density  $\rho(x_1, x_2, t)$  as a simultaneous function of the particle positions  $x_1$  and  $x_2$ . In Fig. 3 we show, for this same collision, the *single-particle* densities  $\rho_1(x = x_1, t)$  and  $\rho_2(x = x_2, t)$  extracted from  $\rho(x_1, x_2, t)$  by integrating out the dependence on the other particle via (5). Since the mean energy equals twice the maximum height of the potential barrier, we expect complete penetration of the packets, and indeed, at time 18 we see that the wavepackets have large

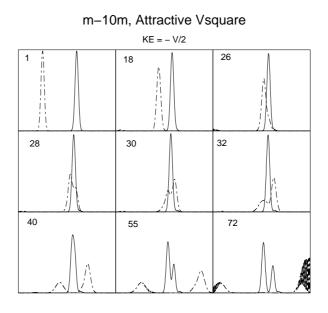


Figure 4: Same as Fig. 3 except now the potential is attractive with the mean energy equal to half the depth.

overlap, with the repulsive interaction "squeezing" particle 2 (it gets narrower and taller). During times 22-40 we see part of wavepacket 1 reflecting off wavepacket 2 and then moving back to smaller x (the left). From times 26-55 we also see that a major part of wavepacket 1 gets "trapped" inside of wavepacket 2 and then leaks out rather slowly.

We see that for times 1–26, the  $x_2$  position of the peak of  $\rho(x_1, x_2, t)$  in Fig. 2 changes very little with time, which is to be expected since particle 2 is heavy. In contrast, the  $x_1$  dependence in  $\rho(x_1, x_2, t)$  gets broader with time, develops into two peaks at time 26, separates into two distinct parts by time 36, and then, at time 86 after reflecting off the walls, returns to particle 2's position. We also notice in both these figures that at time 40 and thereafter, particle 2 (our "barrier") fissions into reflected and transmitted waves.

As this comparison of Figures 2 and 3 demonstrates, it seems easier to understand the physics by superimposing two single-particle densities (thereby discarding information on correlations) than by examining the two-particle density. Accordingly, the figures we show hence, and the majority of the animations on the Web, are of single-particle densities.

Fig. 3 is similar to the behavior present in Schiff's one-particle simulation, Fig. 1, but without ripples during the collision. Those ripples are caused by interference between scattered and incident wave, and even though we have a square barrier potential acting between the particles, neither particle "feels" the discontinuity of the sharp potential edge at any one time. However, there are ripples when our wavepackets hit the walls, as seen at times 55 and 150.

At early times in Fig. 3, as well as in other animations, we can see very small wavepackets moving in opposite directions to the larger wavepackets for each particle. These are numerical artifacts. While wavepackets with reversed values of k are valid solutions of the Schrödinger equation, they should be elminated by the initial conditions. For example, if  $\exp(ikx)$  is a valid solution, then so is  $\exp(-ikx)$ , yet it is hard to get rid of it completely

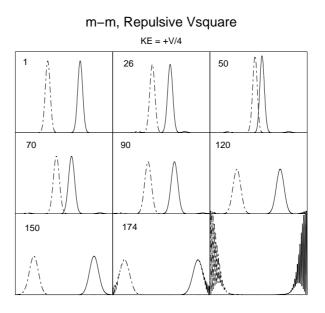


Figure 5: Same as Fig. 4, except now for a repulsive m-m collision in which the mean energy equals one quarter of the barrier's height.

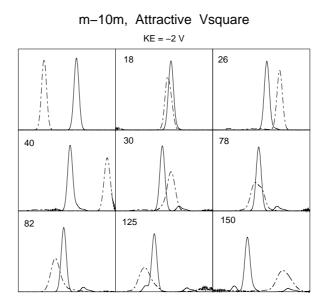


Figure 6: Same as Fig. 4, except now for an attractive m-m collision in which the mean energy equals one quarter of the well's depth.

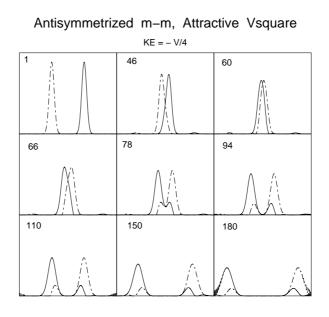


Figure 7: Same as Fig. 4, except now for an attractive m-m collision in which the mean energy equals one quarter of the well's depth, and for which the wavefunction has been antisymmetrized.

[11].

Something new in Fig. 3, that is not in Schiff, is the delayed fission of the heavier particle's wavepacket after time 40 into transmitted and reflected waves (it occurred earlier for the lighter particle). In addition, at time 86 we see that the reflected and transmitted parts of the wavepacket of particle 1 have reconstituted themselves into a single but broadened wavepacket, and that at time 150 it is again being reflected from the left wall. (Although it may be somewhat confusing to keep looking at the interaction after reflections from the artificial bounding box, we display it in order to show some of the interesting physics uncovered.)

In Fig. 4 we see another m-10m collision. This time there is an attractive interaction between the particles and again the mean energy equals half the well depth. Even though the kinetic energy is low, the interaction is attractive and so particle 1 passes through particle 2. However, some of wavepacket 1 is reflected back to the left after the collision, and, as we see at time 55, the wavepacket for the heavy particle 2 fissions as a consequence of its attraction to the two parts of wavepacket 1.

Although we do not show them here, on the Web we also display movies of collisions corresponding to a Gaussian potential acting between the particles. These are much softer collisions and have behaviors similar to classical particles bouncing off each other, with squeezing and broadening of the wavepackets, but little breakup or capture.

#### 4.3 *m*–*m* Collisions

In Fig. 5 we show nine frames from the movie of a repulsive m-m collision in which the mean kinetic energy equals one quarter of the barrier height. The initial packets are seen to

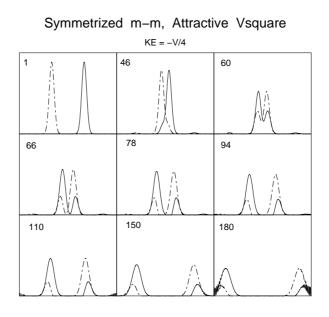


Figure 8: Same as Fig. 4, except now for an attractive m-m collision in which the mean energy equals one quarter of the depth, and for which the wavefunction has been symmetrized.

slow down as they approach each other, with their mutual repulsion narrowing and raising the packets up until the time (50) when they begin to bounce back. The wavepackets at still later times are seen to retain their shape, with a progressive broadening until they collide with the walls and break up. As shown on the Web, when the mean energy is raised there will be both transmitted and reflected wave, already seen in Fig. 3 for an m-10m collision.

In Fig. 6 we show nine frames from the movie of an attractive m-m collision in which the mean energy equals one quarter of the well depth. The initial packets now speed up as they approach each other, and at time 60 the centers have already passed through each other. After that, a transmitted and reflected wave for each packet is seen to develop (times 66–78). Although this may be just an artifact of having two particles of equal mass, from times 110–180 we see that each packet appears to capture or "pick up" a part of the other packet and move off with it.

In Fig. 7 we repeat the collision of Fig. 6, only now for a wave function that has been *antisymmetrized* according to (7). The anitsymmetrization is seen to introduce an effective repulsion into what is otherwise an attraction (compare the two figures for times 60–66). Again, some capture of the other wavepacket is noted from times 94 on, only now the internal captured wavepacket retains its Gaussian-like shape, apparently the result of decreased interference.

Finally, in Fig. 7 we repeat the collisions of Figures 6 and 7, only now for a wave function that has been *symmetrized* according to (7). The symmetrization is seen to introduce an effective added attraction (compare the three figures for time 60 which shows the greatest penetration for the symmetrized case). While there is still capture of the other wavepacket, the movie gives the clear impression that the wavepackets interchange with each other as a consequence of the symmetrization.

# 5 Summary and Conclusions

We have assembled and tested a general technique for the numerical solution of the twoparticle, time-dependent Schrödinger equation. Because the technique is general, application to two or three dimensions and for other potentials and initial conditions should be straightforward. For example, further studies may want to investigate initial conditions corresponding to bound particles interacting with a surface, or the formation of a molecule near a surface.

The Goldberg-Schiff's image (Fig. 1) of a wavepacket interacting with a potential barrier is still a valuable model for understanding the physics occuring during a particle's collision. Here we have extended the level of realism to what a collision between two particles looks like. In doing so with a simple square-well potential between the two particles, we have discovered that fission of the initial single-particle wavepackets into transmitted and reflected waves occurs quite often, and that the transmitted packet of one particle often moves off with the reflected packet of the other as if they were bound. While somewhat of a challenge to understand fully, we have also provided animations of the behavior of the two-particle density during collisions. We have placed the animations, source codes, and movie-making instructions on the Web with the hope that future students will also carry some of these images of the quantum world with them.

# 6 Acknowledgments

We wish to thank the two anonymous referees whose insights have made this a better paper. We are grateful to Henri Jansen, Al Stetz, Dave McIntyre, Al Wasserman, and Roy Schult for helpful and illuminating discussions. Support has been provided by the U.S. National Science Foundation through the Northwest Alliance for Computational Science (NACSE) and the REU program, and the U.S. Department of Energy Office of High Energy and Nuclear Physics. RHL wishes to thank the San Diego Supercomputer Center and the Institute for Nonlinear Science at UCSD for their hospitality during parts of this work.

### References

- [1] L.I. Schiff, Quantum Mechanics (third edition), McGraw-Hill, New York (1968), p 106.
- [2] A. Goldberg, H. M. Schey, and J. L. Schwartz, Computer-Generated Motion Pictures of One-Dimensional Quantum-Mechanical Transmission and Reflection Phenomena, Amer. J. Phys., 35, 177–186 (1967).
- [3] S.E. Koonin, Computational Physics, Benjamin, Menlo Park, 176–178 (1986).
- [4] N.J. Giordano, Computational Physics, Prentice Hall, Upper Saddle River, 280–299 (1997).
- [5] R.H. Landau and M.J. Paez, Computational Physics, Problem Solving With Computers, Wiley, New York, 399–408 (1997).

- [6] S. Brandt and H.D. Dahmen, Quantum Mechanics on the Personal Computer, Chapt. 5, Springer-Verlag, Berlin, 82–92 (1990).
- [7] A. Askar and A.S. Cakmak, Explicit Integration Method for the Time-Dependent Schrödinger Equation for Collision Problems, J. Chem. Phys., 68, 2794–2798 (1978).
- [8] P.B. Visscher, A Fast Explicit Algorithm for the Time-Dependent Schrödinger Equation, Computers In Physics, 596–598 (Nov/Dec 1991).
- [9] Movies of Wavepacket-Wavepacket Quantum Scattering, href://nacphy.physics.orst.edu/ComPhys/PACKETS/
- [10] Our movies are animated gifs that can be viewed with any Web browser, or viewed and controlled with a movie player such as Quick Time. To create them, we have our C code packets.c output files of wavefunction data for each time. We plot each data file with the Unix program gnuplot to produce one frame, and then convert the plots to gif files. We then use gifmerge (Mark Podlipec and Rene K. Mueller 1996, http://www.the-labs.com/GIFMerge/) to merge the frames into an animation. Further information and instructions for making movies using different operating systems and formats can be found on the Visualization Of Scientific Data section of the Landau Research Group Web pages, http://nacphy.physics.orst.edu/DATAVIS/datavis.html.
- [11] We thank one of the referees for pointing this out to us.

# 7 List of Captions

Figure 1 A time sequence of a Gaussian wavepacket scattering from a square barrier as taken from the textbook by Schiff. The mean energy equals the barrier height.

Figure 2 Six frames from an animation of the two-particle density  $\rho(x_1, x_2, t)$  as a function of the position of particle 1 with mass m and of the position of particle 2 with mass 10m. This same collision is described in Fig. 3 by showing separate plots of the more common single-particle densities  $\rho(x_1, t)$  and  $\rho(x_2, t)$ . In both figures there is a repulsive interaction between the particles and the mean kinetic energy equals twice the barrier height. The numbers in the left hand corners are the times in units of  $100\Delta t$ . Note that each plot ends at the walls of the containing box, and that particle 1 "bounces off" a wall between times 36 and 86 (more evident in Fig. 3).

Figure 3 A time sequence of two Gaussian single-particle wavepackets scattering from each other under the influence of a square barrier. The mean kinetic energy equals twice the barrier height. The dashed curve describes particle 1 of mass m and the solid curve particle 2 of mass 10m. The number in the upper left-hand corner of each frame is the time in units of  $100\Delta t$ , and the edges of the frames correspond to the walls of the box. Note, at time 55 the wavepacket for mass m is seen to be interacting with the wall, as indicated by the interference ripples between incident and reflected waves, and at time 150 the wavepacket for mass 10m is interacting with the wall (by this time mass m has already had multiple wall interactions).

Figure 4 Same as Fig. 3 except now the potential is attractive with the mean energy equal to half the depth.

Figure 5 Same as Fig. 4, except now for a repulsive m-m collision in which the mean energy equals one quarter of the barrier's height.

Figure 6 Same as Fig. 4, except now for an attractive m-m collision in which the mean energy equals one quarter of the well's depth.

Figure 7 Same as Fig. 4, except now for an attractive m-m collision in which the mean energy equals one quarter of the well's depth, and for which the wavefunction has been antisymmetrized.

Figure 8 Same as Fig. 4, except now for an attractive m-m collision in which the mean energy equals one quarter of the depth, and for which the wavefunction has been symmetrized.