Calculating Line Elements in Cylindrical and Spherical Coordinates

by Corinne Manogue and Katherine Meyer © 1997 & 2004 Corinne A. Manogue

Rectangular Coordinates:

The arbitrary infinitesimal displacement vector in Cartesian coordinates is:

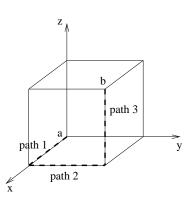
$$d\vec{r} = dx\,\hat{\imath} + dy\,\hat{\jmath} + dz\,\hat{k}$$

Given the cube shown below, find $d\vec{r}$ on each of the three paths, leading from a to b.

Path 1:
$$d\vec{r} =$$

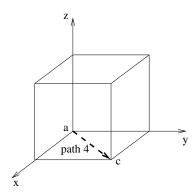
Path 2:
$$d\vec{r} =$$

Path 3:
$$d\vec{r} =$$



The first expression above for $d\vec{r}$ is valid for any path in rectangular coordinates. Find the appropriate expression for $d\vec{r}$ for the path which goes directly from a to c as drawn below.

Path 4:
$$d\vec{r} =$$



However, Cartesian coordinates would be a **poor** choice to describe a path on a cylindrically or spherically shaped surface. Next we will find an appropriate expression in these cases.

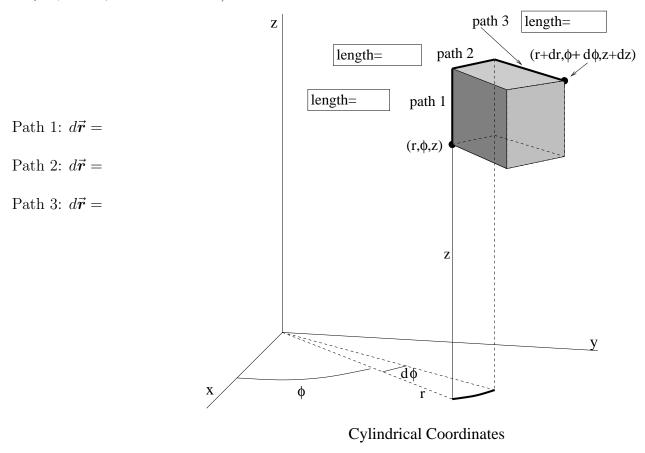
Cylindrical Coordinates:

You will now derive the general form for $d\vec{r}$ in cylindrical coordinates by determining $d\vec{r}$ along the specific paths below.

Note that an infinitesimal element of length in the \hat{r} direction is simply dr, just as an infinitesimal element of length in the \hat{i} direction is dx. But, an infinitesimal element of length in the $\hat{\phi}$ direction is **not** just $d\phi$, since this would be an angle and does not even have the units of length.

Geometrically determine the length of the three paths leading from a to b and write these lengths in the corresponding boxes on the diagram.

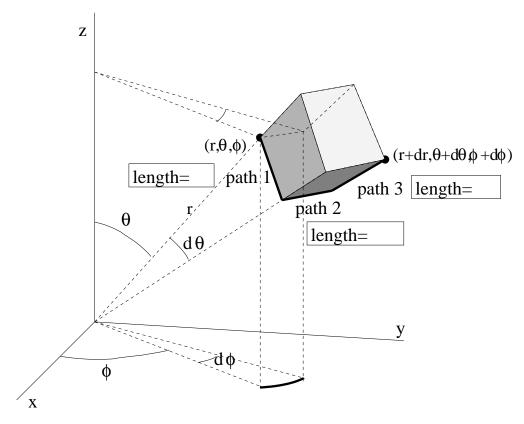
Now, remembering that $d\vec{r}$ has both magnitude and direction, write down below the infintesimal displacement vector $d\vec{r}$ along the three paths from a to b. Notice that, along any of these three paths, only one coordinate r, ϕ , or z is changing at a time. (i.e. along path 1, $dz \neq 0$, but $d\phi = 0$ and dr = 0).



If all three coordinates are allowed to change simultaneously, by an infinitesimal amount, we could write this $d\vec{r}$ for any path as:

$$d\vec{r} =$$

This is the general line element in cylindrical coordinates.



Spherical Coordinates

Spherical Coordinates:

You will now derive the general form for $d\vec{r}$ in spherical coordinates by determining $d\vec{r}$ along the specific paths below. As in the cylindrical case, note that an infinitesmial element of length in the $\hat{\theta}$ or $\hat{\phi}$ direction is **not** just $d\theta$ or $d\phi$. You will need to be more careful. Geometrically determine the length of the three paths leading from a to b and write these lengths in the corresponding boxes on the diagram. Now, remembering that $d\vec{r}$ has both magnitude and direction, write down below the infinitesimal displacement vector $d\vec{r}$ along the three paths from a to b. Notice that, along any of these three paths, only one coordinate r, θ , or ϕ is changing at a time. (i.e. along path 1, $d\theta \neq 0$, but dr = 0 and $d\phi = 0$).

Path 1: $d\vec{r}=$ Path 2: $d\vec{r}=$ (Be careful, this is the tricky one.)

If all 3 coordinates are allowed to change simultaneously, by an infinitesimal amount, we could write this $d\vec{r}$ for any path as:

 $d\vec{r} =$

Path 3: $d\vec{r} =$

This is the general line element in spherical coordinates.